TABLE OF CONTENTS

Cover Types	02
Cover Upgrade Options	04
Classic Cover Options	06
Pre-Designed Covers	08
Cover Templates	20

Entourage Yearbooks provides four main cover packages, each with customized options. In this guidebook you will find a detailed description of each package. Some options may cost more than the cover price quoted to you in your proposal.


The four cover packages are:

CLASSIC HARD LEATHERETTE COVER SIGNATURE HARD FULL COLOR COVER **SOFT FULL COLOR COVER SNAP! BOOKS STITCHED COVER**

Your Proposal indicates which of these options you chose. If you would like to change your yearbook cover, feel free to contact your Entourage Yearbooks Sales Representative to discuss how this may impact the price.



COVER DESIGN | COVER TYPES



Signature Hard Cover

The Signature Cover is a full color custom designed hard cover. This cover can either be designed and submitted by your yearbook staff, or you can choose a design from our cover gallery.

Features of the Signature Hard Cover

- ★ Standard Size: Trim Size 8 8.5 x 11in
- Available in Trim Size 9 9 x 12in (extra cost)
- Full Color Litho Hard Cover
- Fully Customizable Cover Design
- Available with Smythe Sewn or PUR Binding
- 😥 100lb Archival Grade Paper
- 😥 100lb Recycled Paper Available



Classic Hard Cover

The Classic Cover is a stylish leatherette hard cover that includes a foil stamp. Both the covers and the foil stamps are available in several color options.

Features of the Classic Hard Cover

- Standard Size: Trim Size 8 8.5 x 11in
- Available in Trim Size 9 9 x 12in
- Leatherette Hard Cover
- (x) Includes 1 foil stamp
- Available with Smythe Sewn or PUR Binding
- 😥 100lb Archival Grade Paper
- 100lb Recycled Paper Available

Soft Cover

The Soft Cover option includes a custom designed full color image on the front and back cover. The cover is laminated so your books have a beautiful glossy appearance. Your staff can submit cover artwork or you can pick from our cover gallery to create your cover.

Features of the Soft Cover

- 🙀 Standard Size: Trim Size 8 8.5 x 11in
- 🙀 Full Color Soft Cover
- 🙀 Laminated Cover
- 🙀 Fully Customizable Cover Design
- PUR Binding
- 🙀 100lb Archival Grade Paper
- 🙀 100lb Recycled Paper Available



SNAP! Book

The Snap! Book is a full color, soft cover, saddle stitched book. You can design your cover, or pick from our pre-designed covers. The maximum number of pages is 60.

Features of the SNAP! Book


- 🙀 Standard Size: Trim Size 8 8.5 x 11in
- Full Color Soft Cover
- 庆 Fully Customizable Cover Design
- 🙀 80lb Archival Grade Paper
- 눚 80lb Recycled Paper Available



COVER DESIGN | COVER UPGRADE OPTIONS



Foil Stamp - 5" Tall



Foil Stamp - 10.5" Tall

Foil stamping can add great dimension to your cover. Whether you have a printed



Spine Foil



Personalization

Personalization is a great way to make your students' yearbooks special and truly one of a kind. Pick from gold or silver.

Cost:

1 Line of Text: \$4.95 per book2 Lines of Text: \$7.00 per book

hard cover, soft cover, or Snap! book, foil stamping is a great upgrade option!

Cost: (per color)

100-199 Books:

\$3.00 per book

200-499 Books:

\$2.50 per book

500+ Books:

\$2.00 per book



Cost: (per color)

100-199 Books:

\$5.00 per book

200-499 Books:

\$4.00 per book

500+ Books:

\$3.00 per book



Cost: (per color)

100-199 Books:

\$2.00 per book

200+ Books:

\$1.00 per book





Year-In-Review

Include a year-in-review in your yearbook with the most current events from this past year so your students will always remember what happened in the world during the year.

Cost:

FREE unless additional pages are needed. Cost for additional pages per book:

8 Page: \$2.00 4 Page: \$1.00



Printed Endsheets

All hard cover yearbooks come with standard white endsheets. Take advantage of that space and create a custom designed endsheet to extend the overall design of your yearbook.

Cost:

\$4.00 per book




Colored Endsheets

Simple colored endsheets are a great and easy way to add another unexpected element to your yearbook.

Cost:

\$4.00 per book



Matte Lamination

Standard lamination is high gloss but you can also choose to use our matte lamination option for a soft finish!

Cost:

\$1.00 per book



Rounded Corners

For soft cover books only, we can clip the edges of your book to give the corners an artistic curved edge!

Cost:

\$1.00 per book



Emboss/Deboss

Embossing or Debossing adds some really great texture to your cover design. Add foil stamping to your deboss for even more texture and pop to your cover.

Cost:

Debossing (image in pushed in): Same as Foil Stamp pricing.

Embossing (image is raised up):

Pricing is based on artwork, please contact your sales rep to get a quote!






Dye Cut

Dye cuts are custom shapes that can be cut out of your yearbook cover, which allows your endsheets to show through as a feature.

Cost:

Pricing is based on artwork and number of openings, please contact your sales rep to get a quote!



Metal Inlay

Metal inlays are a special and unique addition to your classic hard cover.

Cost:

Pricing is based on artwork, please contact your sales rep to get a quote!








Photo Tip-in

Add in a printed image to your classic hard cover with our photo tipin. It is a great way to expand the design of your cover.

Cost:

5" Tall: \$500 plus \$2 per book 10" Tall: \$800 plus \$2 per book





Spot UV Coating

Coating is a unique cover upgrade option that offers not only a great aesthetic appeal to your yearbook, but a wonderful added texture to your cover.

Cost:

Pricing is based on artwork, please contact your sales rep to get a quote!




Dust Jackets

Can't decide between signature hard cover or a classic? Add our dust jacket upgrade to combine a printed cover design over a standard classic cover.

Cost:

\$4.00 per book



Plastic Dust Jackets

Preserve the condition of your yearbooks by offering clear plastic dust jackets to your students. Our clear plastic dust jackets fit over any yearbook and add protection.

Cost:

\$2.95 per book




Foil Stamp Option Included Colors



Sample Foil Stamp Text:







Forest Hills High School 2016-2017

Level One Leatherette Options **Included Colors**



Level 2 Upgrade Options:



Level 3 Upgrade Options:




PRE-DESIGNED COVERS

Cover 004

Cover 007


Cover 010


Cover 013



Cover 015

Cover 014

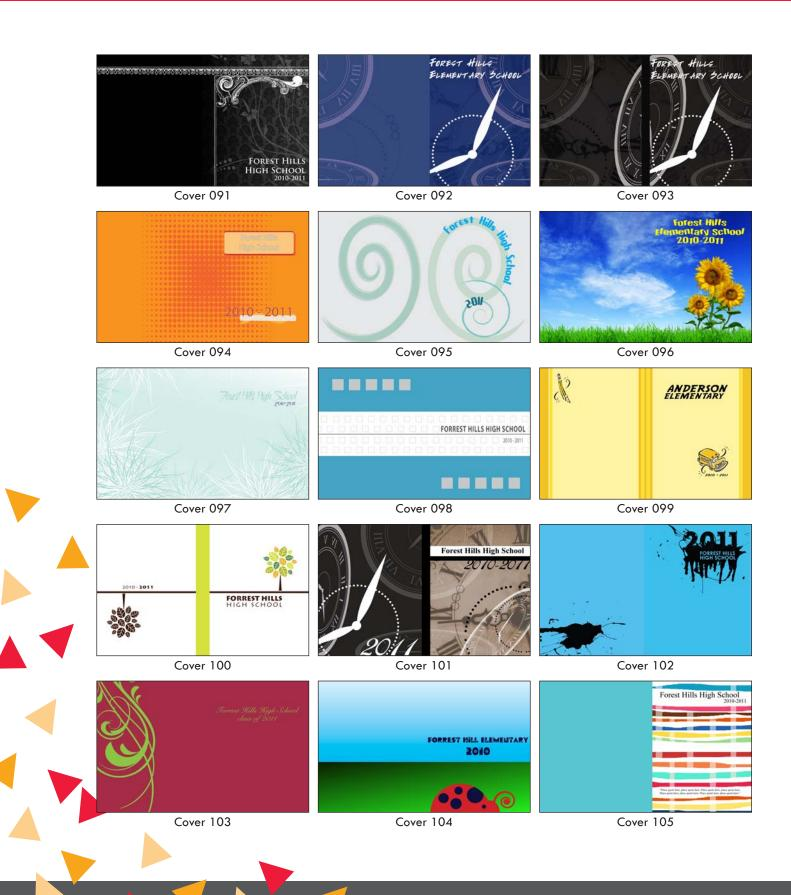





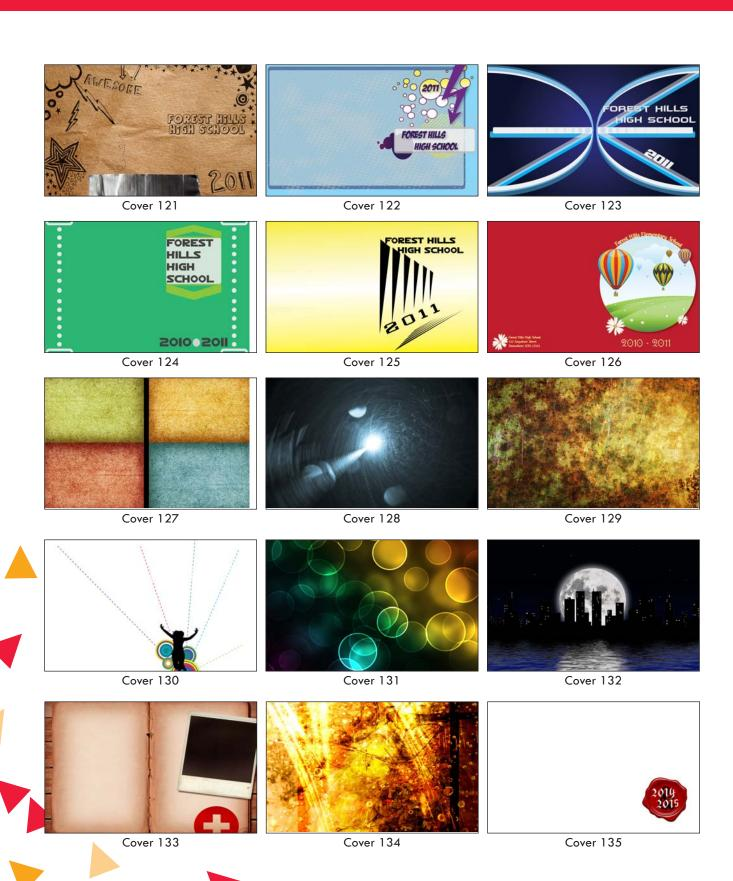




















CHECK ONLINE IN THE COVER GALLERY FOR NEW DESIGNS THROUGHOUT THE YEAR!



Have your own great idea for your Signature Hard Cover or Soft Cover? You also can custom design your own full color cover! **ENTOURAGE YEARBOOKS** can provide you will a custom template suited to the type of cover and the number of pages in your yearbook. Please inform your account manager if you are interested and he or she will send you the correct template!

Please follow the guidelines carefully to avoid unexpected results.

Leaving time within your deadlines for a physical proof is always a great idea as it will give you the most accurate representation of what your final book will look like.

COVER DESIGN | COVER TEMPLATES

ENTOURAGE DESIGN ONLINE (EDO)!

ALL ACCOUNTS CAN ACCESS THE EDONLINE COVER DESIGNER **REGARDLESS OF SOFTWARE CHOICE!**

Accessing the Cover Templates in EDO:

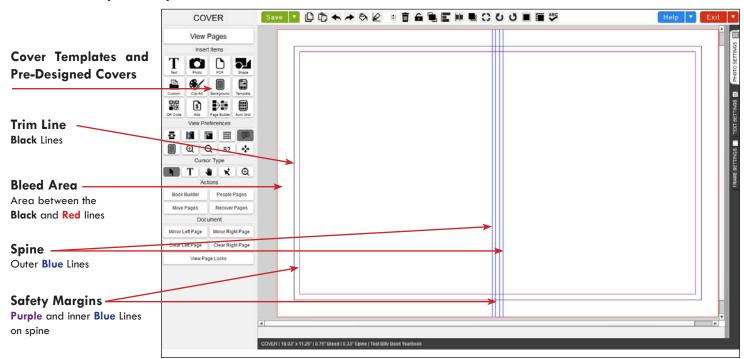
4. Save your file and it will automatically



Manage Deadlines

Template Map

appear in the Ladder

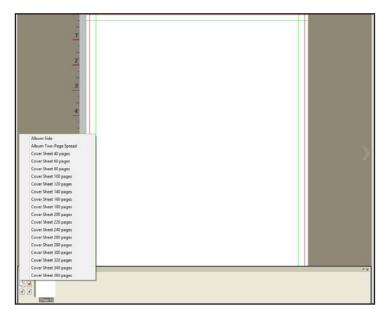


FOTOFUSION


Accessing the Cover Templates in Fotofusion

- 1. Click the Pages Button to open the menu
- 2. Click the + Sign Button (Add New Page)
- 3. Choose the template closest to your page count.

Access the Pre-Designed Covers through the Image Tab after downloading your preference to you hard drive (See online resources)



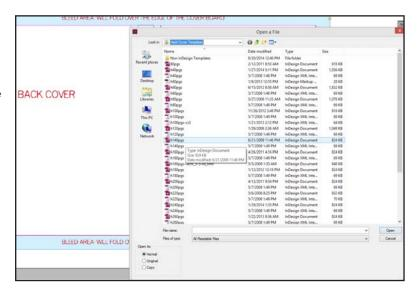
Template Map



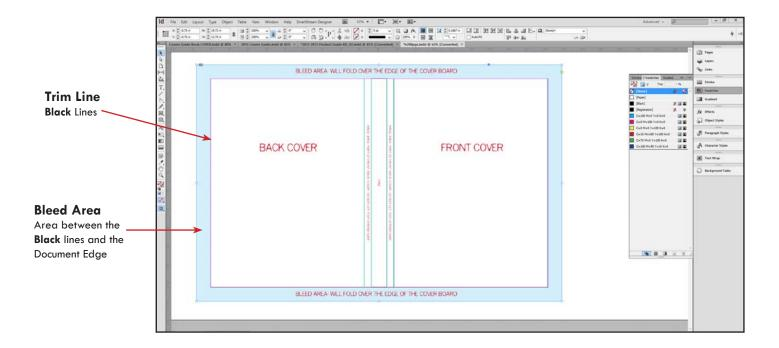
INDESIGN

Accessing the Cover Templates InDesign

- 1. Design in the EDO Cover Designer OR request the InDesign Cover Template from you Account Manager. We will provide the template that corresponds with your page count.
- 2. Save the InDesign Template File to your hard drive.
- 3. Go to File, the Open and browse for your template
- 4. Click Open



Template Map



OTHER SOFTWARE

Accessing the Cover Other Software Options

If you are not using EDOnline, Fotofusion, or InDesign Entourage can still provide a template. Please contact your account manager to discuss the best option for your project.

All accounts have access to the EDO Cover Designer so you are welcome to create your cover online regardless of what type of software you are using!

Sample JPEG Template

